Hello Bio, Inc. 304 Wall St., Princeton, NJ 08540 USA

T. 609-683-7500 F. 609-228-4994

customercare-usa@hellobio.com



DATASHEET

Goat Anti-Mouse IgG H&L (Janelia Fluor® 549) preadsorbed ValidAb™

Product overview

Name Goat Anti-Mouse IgG H&L (Janelia Fluor® 549) preadsorbed ValidAb™

 Cat No
 HB9240

 Host
 Goat

 Clonality
 Polyclonal

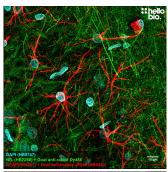
 Target
 Mouse IgG H&L

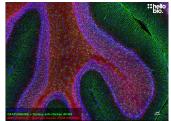
 Conjugate
 Janelia Fluor® 549

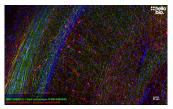
Description Goat Anti-Mouse IgG H&L Janelia Fluor® 549 secondary antibody. Part of the ValidAb™ range of


highly validated, data-rich antibodies.

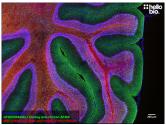
Validation data

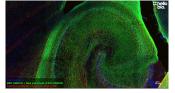


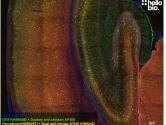


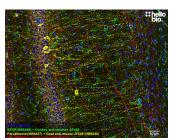


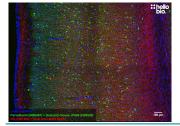












Product information

Immunogen Purified mouse IgG

Isotype IgG

Purification Immunogen affinity chromatography. Pre-adsorbed with bovine, horse, human, pig and rabbit serum

proteins

Concentration 1mg/ml

Tested applications

Applications FACS and flow cytometry, ICC, live cell imaging, IHC(IF)

IHC(IF) optimal concentration 1:300 to 1:2,000 dilution (0.5 - 3.3μg/ml). Optimise dependent upon assay. A good starting point is

 $1:500 (2\mu g/ml)$.

ICC optimal concentration 1:300 to 1:2,000 dilution (0.5 - 3.3μg/ml). Optimise dependent upon assay. A good starting point is

1:500 (2µg/ml).

Negative controlWhile this antibody has been cross-adsorbed to reduce non-specific binding it is still often worthwhile

to conduct a control experiment where the primary antibody is omitted to give confidence that the

staining pattern observed is specific.

Storage & Handling

Storage instructions

+4°C

Important

This product is for RESEARCH USE ONLY and is not intended for therapeutic or diagnostic use. Not

for human or veterinary use

References

Single-molecule localization microscopy.

Lelek M et al (2021) Nature reviews. Methods primers 1

PubMedID 35663461

Precision of tissue patterning is controlled by dynamical properties of gene regulatory networks.

Exelby K et al (2021) Development (Cambridge, England) 148

PubMedID 33547135